

Mainstreet Research Survey - US National





About Mainstreet

Founded in 2010, Mainstreet Research is recognized as one of Canada's top public opinion and market research firms. Since our founding, we have been providing actionable and data-driven insights to our clients to help them make their most important evidence-based strategic decisions.

Mainstreet has an impressive track record in accurately forecasting election results in Canada and the United States and has become a trusted source for comprehensive market research, analysis and advice. Our insights are found in major media outlets across the country.

Mainstreet Research is a proud corporate member of CRIC and exceeds all Canadian and international standards for market research and public opinion research.

Methodology

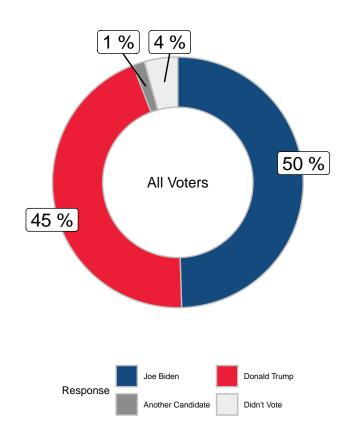
The analysis in this report is based on results of a survey conducted from Friday, July 19th to Sunday, July 21st, 2024, among a sample of 780 Registered Voters, 18 years of age or older, living in The US. The survey was conducted IVR and an online panel to complete the survey. The survey is intended to represent the voting population in The US. Weights are applied for Gender, Race, Education and Past vote. Party ID is determined by asking which party each respondent most identifies with, as some states do not have voter registration by party.

Since the poll was partially completed online, a margin of error cannot be assigned to the poll, but a poll of this size would have a margin of error of +/- 3.5% at the 95% confidence level. Margins of error are higher in each subsample.

This poll was commissioned by and is the exclusive property of Mainstreet Research and FAU. Any reproduction, in whole or in part of this report or the data contained herein is expressly prohibited without written authorization by Mainstreet Research and FAU.



In the most recent Presidential election (November 2020) which party did you vote for in the Presidential election? (all voters)





		Ge	ender	Age		
	Total	Male	Female	18-49	50+	
Joe Biden	-	-	-	-	-	
Donald Trump	-	-	-	-	-	
Another Candidate	-	-	-	-	-	
Didn't Vote	-	-	-	-	-	
Unweighted Frequency	780	352	419	263	517	
Weighted Frequency	780	377	392	320	452	

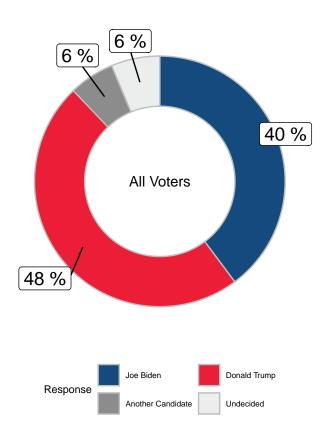
			20		Party ID			
	Total	Joe Biden	Donald Trump Another Candidate Didn't Vote [Dem	GOP	Independent	
Joe Biden	-	-	-	-	-	-	-	-
Donald Trump	-	-	-	-	-	-	-	-
Another Candidate	-	-	-	-	-	-	-	-
Didn't Vote	-	-	-	-	-	-	-	-
Unweighted Frequency	780	369	302	33	76	277	276	227
Weighted Frequency	780	382	345	12	33	273	297	202



			Whi	te Non-0	College/Colle	ge
	Total	Black	Hispanic	Other	White Coll	White Non-Coll
Joe Biden	-	-	-	-	-	-
Donald Trump	-	-	-	-	-	-
Another Candidate	-	-	-	-	-	-
Didn't Vote	-	-	-	-	-	-
Unweighted Frequency	780	73	72	75	274	286
Weighted Frequency	780	79	71	61	236	326



If the election for President were held today, and the candidates were Joe Biden and Donald Trump, which candidate would you support? (all voters)





		Ge	ender	Age		
	Total	Male	Female	18-49	50+	
Joe Biden	-	-	-	-	-	
Donald Trump	-	-	-	-	-	
Another Candidate	-	-	-	-	-	
Undecided	-	-	-	-	-	
Unweighted Frequency	780	352	419	263	517	
Weighted Frequency	780	377	392	320	452	

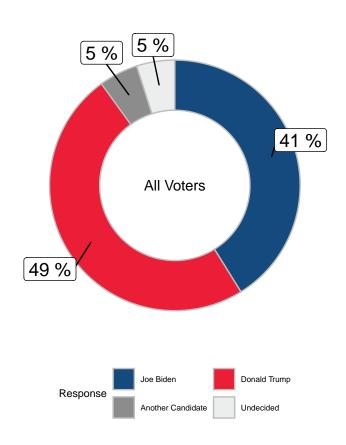
			20	020 Vote		Party ID		
	Total	Joe Biden	Donald Trump Another Candidate Didn't Vote Didn't Vote		Dem	GOP	Independent	
Joe Biden	-	-	-	-	-	-	-	-
Donald Trump	-	-	-	-	-	-	-	-
Another Candidate	-	-	-	-	-	-	-	-
Undecided	-	-	-	-	-	-	-	-
Unweighted Frequency	780	369	302	33	76	277	276	227
Weighted Frequency	780	382	345	12	33	273	297	202



			Whi	te Non-0	College/Colle	ge
	Total	Black	Hispanic	Other	White Coll	White Non-Coll
Joe Biden	-	-	-	-	-	-
Donald Trump	-	-	-	-	-	-
Another Candidate	-	-	-	-	-	-
Undecided	-	-	-	-	-	-
Unweighted Frequency	780	73	72	75	274	286
Weighted Frequency	780	79	71	61	236	326



If the election for President were held today, and the candidates were Joe Biden and Donald Trump, which candidate would you support? (likely voters)





		Ge	ender	Ag	e
	Total	Male	Female	18-49	50+
Joe Biden	-	-	-	-	-
Donald Trump	-	-	-	-	-
Another Candidate	-	-	-	-	-
Undecided	-	-	-	-	-
Unweighted Frequency	711	332	371	215	496
Weighted Frequency	711	359	359	282	439

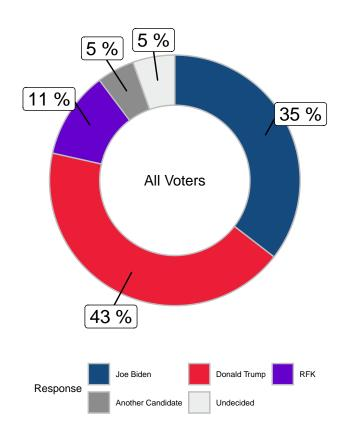
			20	020 Vote		Party ID		
	Total	Joe Biden	Donald Trump Another Candidate Didn't Vote Didn't Vote		Dem	GOP	Independent	
Joe Biden	-	-	-	-	-	-	-	-
Donald Trump	-	-	-	-	-	-	-	-
Another Candidate	-	-	-	-	-	-	-	-
Undecided	-	-	-	-	-	-	-	-
Unweighted Frequency	711	349	290	25	47	250	262	199
Weighted Frequency	711	360	330	9	22	251	286	184



			Whi	te Non-0	College/Colle	ge
	Total	Black	Hispanic	Other	White Coll	White Non-Coll
Joe Biden	-	-	-	-	-	-
Donald Trump	-	-	-	-	-	-
Another Candidate	-	-	-	-	-	-
Undecided	-	-	-	-	-	-
Unweighted Frequency	711	66	52	51	270	272
Weighted Frequency	711	76	55	43	234	312



If the election for President were held today, and the candidates were Joe Biden, Donald Trump and RFK Jr, which candidate would you support? (all voters)





		Ge	ender	Ag	e
	Total	Male	Female	18-49	50+
Joe Biden	-	-	-	-	-
Donald Trump	-	-	-	-	-
RFK	-	-	-	-	-
Another Candidate	-	-	-	-	-
Undecided	-	-	-	-	-
Unweighted Frequency Weighted Frequency	780 780	352 377	419 392	263 320	517 452

			20	20 Vote			Par	ty ID
	Total	Joe Biden	Donald Trump	Another Candidate	Didn't Vote	Dem	GOP	Independent
Joe Biden	-	-	-	-	-	-	-	-
Donald Trump	-	-	-	-	-	-	-	-
RFK	-	-	-	-	-	-	-	-
Another Candidate	-	-	-	-	-	-	-	-
Undecided	-	-	-	-	-	-	-	-
Unweighted Frequency	780	369	302	33	76	277	276	227
Weighted Frequency	780	382	345	12	33	273	297	202



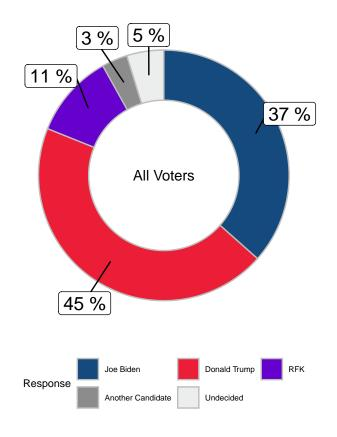
			Whi	te Non-0	College/Colle	ge
	Total	Black	Hispanic	Other	White Coll	White Non-Coll
Joe Biden	-	-	-	-	-	-
Donald Trump	-	-	-	-	-	-
RFK	-	-	-	-	-	-
Another Candidate	-	-	-	-	-	-
Undecided	-	-	-	-	-	-
Unweighted Frequency	780	73	72	75	274	286
Weighted Frequency	780	79	71	61	236	326

broken out by 2024 vote

			20	24 Vote	
	Total	Joe Biden	Donald Trump	Another Candidate	Undecided
Joe Biden	-	-	-	-	-
Donald Trump	-	-	-	-	-
RFK	-	-	-	-	-
Another Candidate	-	-	-	-	-
Undecided	-	-	-	-	-
Unweighted Frequency	780	322	345	60	53
Weighted Frequency	780	307	371	45	48



If the election for President were held today, and the candidates were Joe Biden, Donald Trump and RFK Jr, which candidate would you support? (likely voters)





		Ge	ender	Age		
	Total	Male	Female	18-49	50+	
Joe Biden	-	-	-	-	-	
Donald Trump	-	-	-	-	-	
RFK	-	-	-	-	-	
Another Candidate	-	-	-	-	-	
Undecided	-	-	-	-	-	
Unweighted Frequency Weighted Frequency	711 711	332 359	371 359	215 282	496 439	

			20		Party ID			
	Total	Joe Biden	Donald Trump	Another Candidate	Didn't Vote	Dem	GOP	Independent
Joe Biden	-	-	-	-	-	-	-	-
Donald Trump	-	-	-	-	-	-	-	-
RFK	-	-	-	-	-	-	-	-
Another Candidate	-	-	-	-	-	-	-	-
Undecided	-	-	-	-	-	-	-	-
Unweighted Frequency	711	349	290	25	47	250	262	199
Weighted Frequency	711	360	330	9	22	251	286	184



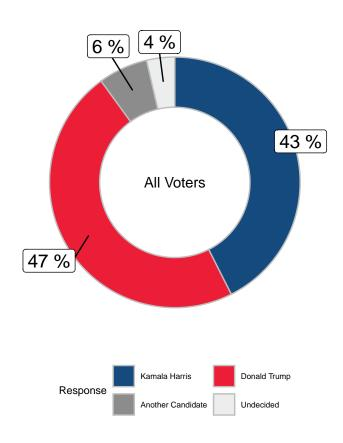
		White Non-College/College							
	Total	Black	Hispanic	Other	White Coll	White Non-Coll			
Joe Biden	-	-	-	-	-	-			
Donald Trump	-	-	-	-	-	-			
RFK	-	-	-	-	-	-			
Another Candidate	-	-	-	-	-	-			
Undecided	-	-	-	-	-	-			
Unweighted Frequency	711	66	52	51	270	272			
Weighted Frequency	711	76	55	43	234	312			

broken out by 2024 vote

		2024 Vote							
	Total	Joe Biden	Donald Trump	Another Candidate	Undecided				
Joe Biden	-	-	-	-	-				
Donald Trump	-	-	-	-	-				
RFK	-	-	-	-	-				
Another Candidate	-	-	-	-	-				
Undecided	-	-	-	-	-				
Unweighted Frequency	711	305	324	45	37				
Weighted Frequency	711	297	352	36	36				



If the election for President were held today, and the candidates were Kamala Harris and Donald Trump, which candidate would you support? (all voters)





		Ge	ender	Age		
	Total	Male	Female	18-49	50+	
Kamala Harris	-	-	-	-	-	
Donald Trump	-	-	-	-	-	
Another Candidate	-	-	-	-	-	
Undecided	-	-	-	-	-	
Unweighted Frequency	780	352	419	263	517	
Weighted Frequency	780	377	392	320	452	

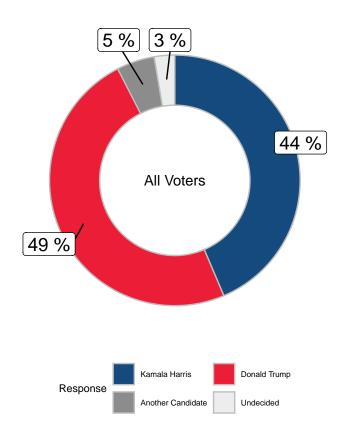
			20	Party ID				
	Total	Joe Biden	Donald Trump	Another Candidate	Didn't Vote	Dem	GOP	Independent
Kamala Harris	-	-	-	-	-	-	-	-
Donald Trump	-	-	-	-	-	-	-	-
Another Candidate	-	-	-	-	-	-	-	-
Undecided	-	-	-	-	-	-	-	-
Unweighted Frequency	780	369	302	33	76	277	276	227
Weighted Frequency	780	382	345	12	33	273	297	202



		White Non-College/College							
	Total	Black	Hispanic	Other	White Coll	White Non-Coll			
Kamala Harris	-	-	-	-	-	-			
Donald Trump	-	-	-	-	-	-			
Another Candidate	-	-	-	-	-	-			
Undecided	-	-	-	-	-	-			
Unweighted Frequency	780	73	72	75	274	286			
Weighted Frequency	780	79	71	61	236	326			



If the election for President were held today, and the candidates were Kamala Harris and Donald Trump, which candidate would you support? (likely voters)





		Ge	ender	Age		
	Total	Male	Female	18-49	50+	
Kamala Harris	-	-	-	-	-	
Donald Trump	-	-	-	-	-	
Another Candidate	-	-	-	-	-	
Undecided	-	-	-	-	-	
Unweighted Frequency	711	332	371	215	496	
Weighted Frequency	711	359	359	282	439	

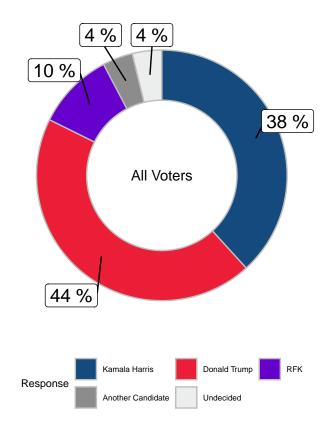
			20	Party ID				
	Total	Joe Biden	Donald Trump	Another Candidate	Didn't Vote	Dem	GOP	Independent
Kamala Harris	-	-	-	-	-	-	-	-
Donald Trump	-	-	-	-	-	-	-	-
Another Candidate	-	-	-	-	-	-	-	-
Undecided	-	-	-	-	-	-	-	-
Unweighted Frequency	711	349	290	25	47	250	262	199
Weighted Frequency	711	360	330	9	22	251	286	184



		White Non-College/College							
	Total	Black	Hispanic	Other	White Coll	White Non-Coll			
Kamala Harris	-	-	-	-	-	-			
Donald Trump	-	-	-	-	-	-			
Another Candidate	-	-	-	-	-	-			
Undecided	-	-	-	-	-	-			
Unweighted Frequency	711	66	52	51	270	272			
Weighted Frequency	711	76	55	43	234	312			



If the election for President were held today, and the candidates were Kamala Harris, Donald Trump and RFK Jr, which candidate would you support? (all voters)





		Ge	ender	Ag	е
	Total	Male	Female	18-49	50+
Kamala Harris	-	-	-	-	-
Donald Trump	-	-	-	-	-
RFK	-	-	-	-	-
Another Candidate	-	-	-	-	-
Undecided	-	-	-	-	-
Unweighted Frequency Weighted Frequency	780 780	352 377	419 392	263 320	517 452

			20	20 Vote		Party ID		
	Total	Joe Biden	Donald Trump	Another Candidate	Didn't Vote	Dem	GOP	Independent
Kamala Harris	-	-	-	-	-	-	-	-
Donald Trump	-	-	-	-	-	-	-	-
RFK	-	-	-	-	-	-	-	-
Another Candidate	-	-	-	-	-	-	-	-
Undecided	-	-	-	-	-	-	-	-
Unweighted Frequency	780	369	302	33	76	277	276	227
Weighted Frequency	780	382	345	12	33	273	297	202



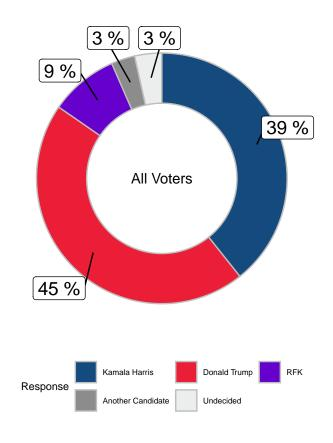
			Whi	te Non-0	College/Colle	ge
	Total	Black	Hispanic	Other	White Coll	White Non-Coll
Kamala Harris	-	-	-	-	-	-
Donald Trump	-	-	-	-	-	-
RFK	-	-	-	-	-	-
Another Candidate	-	-	-	-	-	-
Undecided	-	-	-	-	-	-
Unweighted Frequency	780	73	72	75	274	286
Weighted Frequency	780	79	71	61	236	326

broken out by 2024 vote

			20	24 Vote	
	Total	Joe Biden	Donald Trump	Another Candidate	Undecided
Kamala Harris	-	-	-	-	-
Donald Trump	-	-	-	-	-
RFK	-	-	-	-	-
Another Candidate	-	-	-	-	-
Undecided	-	-	-	-	-
Unweighted Frequency	780	322	345	60	53
Weighted Frequency	780	307	371	45	48



If the election for President were held today, and the candidates were Kamala Harris, Donald Trump and RFK Jr, which candidate would you support? (likely voters)





		Ge	ender	Ag	е
	Total	Male	Female	18-49	50+
Kamala Harris	-	-	-	-	-
Donald Trump	-	-	-	-	-
RFK	-	-	-	-	-
Another Candidate	-	-	-	-	-
Undecided	-	-	-	-	-
Unweighted Frequency Weighted Frequency	711 711	332 359	371 359	215 282	496 439

			20	020 Vote		Party ID		
	Total	Joe Biden	Donald Trump	Another Candidate	Didn't Vote	Dem	GOP	Independent
Kamala Harris	-	-	-	-	-	-	-	-
Donald Trump	-	-	-	-	-	-	-	-
RFK	-	-	-	-	-	-	-	-
Another Candidate	-	-	-	-	-	-	-	-
Undecided	-	-	-	-	-	-	-	-
Unweighted Frequency	711	349	290	25	47	250	262	199
Weighted Frequency	711	360	330	9	22	251	286	184



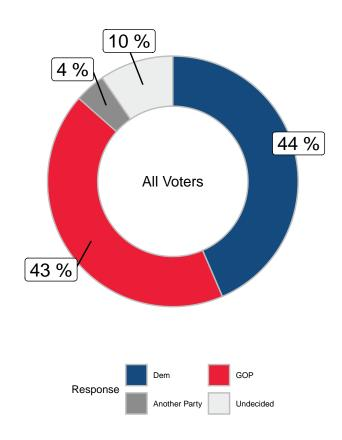
			Whi	te Non-0	College/Colle	ge
	Total	Black	Hispanic	Other	White Coll	White Non-Coll
Kamala Harris	-	-	-	-	-	-
Donald Trump	-	-	-	-	-	-
RFK	-	-	-	-	-	-
Another Candidate	-	-	-	-	-	-
Undecided	-	-	-	-	-	-
Unweighted Frequency	711	66	52	51	270	272
Weighted Frequency	711	76	55	43	234	312

broken out by 2024 vote

			20	24 Vote	
	Total	Joe Biden	Donald Trump	Another Candidate	Undecided
Kamala Harris	-	-	-	-	-
Donald Trump	-	-	-	-	-
RFK	-	-	-	-	-
Another Candidate	-	-	-	-	-
Undecided	-	-	-	-	-
Unweighted Frequency	711	305	324	45	37
Weighted Frequency	711	297	352	36	36



If the election for House of Representatives were held today in your district, which party's candidate would you vote for? (all voters)





		Ge	ender	Age		
	Total	Male	Female	18-49	50+	
Dem	-	-	-	-	-	
GOP	-	-	-	-	-	
Another Party	-	-	-	-	-	
Undecided	-	-	-	-	-	
Unweighted Frequency	780	352	419	263	517	
Weighted Frequency	780	377	392	320	452	

			20		Party ID			
	Total	Joe Biden	Donald Trump	Another Candidate	Didn't Vote	Dem	GOP	Independent
Dem	-	-	-	-	-	-	-	-
GOP	-	-	-	-	-	-	-	-
Another Party	-	-	-	-	-	-	-	-
Undecided	-	-	-	-	-	-	-	-
Unweighted Frequency	780	369	302	33	76	277	276	227
Weighted Frequency	780	382	345	12	33	273	297	202



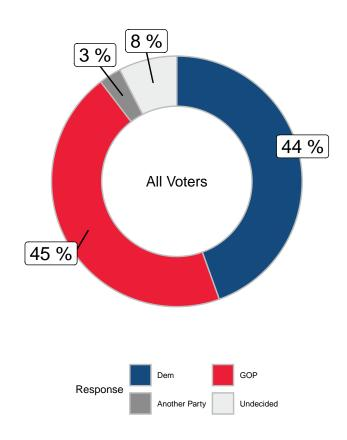
		White Non-College/College							
	Total	Black	Hispanic	Other	White Coll	White Non-Coll			
Dem	-	-	-	-	-	-			
GOP	-	-	-	-	-	-			
Another Party	-	-	-	-	-	-			
Undecided	-	-	-	-	-	-			
Unweighted Frequency	780	73	72	75	274	286			
Weighted Frequency	780	79	71	61	236	326			

broken out by 2024 vote

			20	24 Vote		2024 Vote				
	Total	Joe Biden	Donald Trump	Another Candidate	Undecided	Joe Biden	Donald Trump	RFK	Another Candidate	Undecided
Dem	-	-	-	-	-	-	-	-	-	-
GOP	-	-	-	-	-	-	-	-	-	-
Another Party	-	-	-	-	-	-	-	-	-	-
Undecided	-	-	-	-	-	-	-	-	-	-
Unweighted Frequency	780	322	345	60	53	291	306	88	48	47
Weighted Frequency	780	307	371	45	48	274	332	87	37	42



If the election for House of Representatives were held today in your district, which party's candidate would you vote for? (likely voters)





		Ge	ender	Age		
	Total	Male	Female	18-49	50+	
Dem	-	-	-	-	-	
GOP	-	-	-	-	-	
Another Party	-	-	-	-	-	
Undecided	-	-	-	-	-	
Unweighted Frequency	711	332	371	215	496	
Weighted Frequency	711	359	359	282	439	

			20	Party ID				
	Total	Joe Biden	Donald Trump	Another Candidate	Didn't Vote	Dem	GOP	Independent
Dem	-	-	-	-	-	-	-	-
GOP	-	-	-	-	-	-	-	-
Another Party	-	-	-	-	-	-	-	-
Undecided	-	-	-	-	-	-	-	-
Unweighted Frequency	711	349	290	25	47	250	262	199
Weighted Frequency	711	360	330	9	22	251	286	184



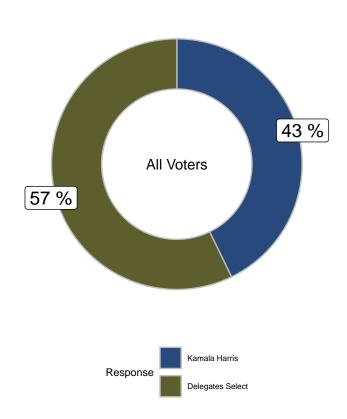
	White Non-College/College						
	Total	Black	Hispanic	Other	White Coll	White Non-Coll	
Dem	-	-	-	-	-	-	
GOP	-	-	-	-	-	-	
Another Party	-	-	-	-	-	-	
Undecided	-	-	-	-	-	-	
Unweighted Frequency	711	66	52	51	270	272	
Weighted Frequency	711	76	55	43	234	312	

broken out by 2024 vote

		2024 Vote						2024 Vote			
	Total	Joe Biden	Donald Trump	Another Candidate	Undecided	Joe Biden	Donald Trump	RFK	Another Candidate	Undecided	
Dem	-	-	-	-	-	-	-	-	-	-	
GOP	-	-	-	-	-	-	-	-	-	-	
Another Party	-	-	-	-	-	-	-	-	-	-	
Undecided	-	-	-	-	-	-	-	-	-	-	
Unweighted Frequency	711	305	324	45	37	277	292	75	31	36	
Weighted Frequency	711	297	352	36	36	264	321	78	24	34	



If Joe Biden were to drop out of the Presidential Race, do you think the Democratic Nominee should be Kamala Harris or should the delegates at the Democratic Convention (DNC) select the nominee in an open process? (all voters)





		Ge	ender	Ag	е
	Total	Male	Female	18-49	50+
Kamala Harris	-	-	-	-	-
Delegates Select	-	-	-	-	-
Unweighted Frequency	780	352	419	263	517
Weighted Frequency	780	377	392	320	452

			20	Party ID					
	Total	Joe Biden	Donald Trump	Another Candidate	Didn't Vote	Dem	GOP	Independent	
Kamala Harris	-	-	-	-	-	-	-	-	
Delegates Select	-	-	-	-	-	-	-	-	
Unweighted Frequency	780	369	302	33	76	277	276	227	
Weighted Frequency	780	382	345	12	33	273	297	202	

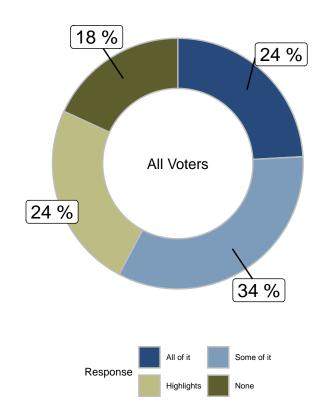


			Whi	te Non-(College/Colle	ge
	Total	Black	Hispanic	Other	White Coll	White Non-Coll
Kamala Harris	-	-	-	-	-	-
Delegates Select	-	-	-	-	-	-
Unweighted Frequency	780	73	72	75	274	286
Weighted Frequency	780	79	71	61	236	326

			20	24 Vote	2024 Vote					
	Total	Joe Biden	Donald Trump	Another Candidate	Undecided	Joe Biden	Donald Trump	RFK	Another Candidate	Undecided
Kamala Harris	-	-	-	-	-	-	-	-	-	-
Delegates Select	-	-	-	-	-	-	-	-	-	-
Unweighted Frequency	780	322	345	60	53	291	306	88	48	47
Weighted Frequency	780	307	371	45	48	274	332	87	37	42



How much of the GOP Convention (RNC) did you watch? (all voters)





		Ge	ender	Ag	е
	Total	Male	Female	18-49	50+
All of it	-	-	-	-	-
Some of it	-	-	-	-	-
Highlights	-	-	-	-	-
None	-	-	-	-	-
Unweighted Frequency	780	352	419	263	517
Weighted Frequency	780	377	392	320	452

			20	020 Vote		Party ID			
	Total	Joe Biden	Donald Trump	Another Candidate	Didn't Vote	Dem	GOP	Independent	
All of it	-	-	-	-	-	-	-	-	
Some of it	-	-	-	-	-	-	-	-	
Highlights	-	-	-	-	-	-	-	-	
None	-	-	-	-	-	-	-	-	
Unweighted Frequency	780	369	302	33	76	277	276	227	
Weighted Frequency	780	382	345	12	33	273	297	202	

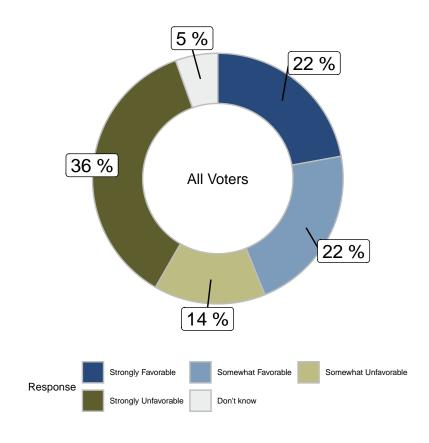


			Whi	te Non-0	College/Colle	ge
	Total	Black	Hispanic	Other	White Coll	White Non-Coll
All of it	-	-	-	-	-	-
Some of it	-	-	-	-	-	-
Highlights	-	-	-	-	-	-
None	-	-	-	-	-	-
Unweighted Frequency	780	73	72	75	274	286
Weighted Frequency	780	79	71	61	236	326

			20	024 Vote		2024 Vote					
	Total	Joe Biden	Donald Trump	Another Candidate	Undecided	Joe Biden	Donald Trump	RFK	Another Candidate	Undecided	
All of it	-	-	-	-	-	-	-	-	-	-	
Some of it	-	-	-	-	-	-	-	-	-	-	
Highlights	-	-	-	-	-	-	-	-	-	-	
None	-	-	-	-	-	-	-	-	-	-	
Unweighted Frequency	780	322	345	60	53	291	306	88	48	47	
Weighted Frequency	780	307	371	45	48	274	332	87	37	42	



Do you have a favorable or unfavorable view of Kamala Harris? (all voters)





		Ge	ender	Ag	e
	Total	Male	Female	18-49	50+
Strongly Favorable	-	-	-	-	-
Somewhat Favorable	-	-	-	-	-
Somewhat Unfavorable	-	-	-	-	-
Strongly Unfavorable	-	-	-	-	-
Don't know	-	-	-	-	-
Unweighted Frequency Weighted Frequency	780 780	352 377	419 392	263 320	517 452
vveignted i requency	700	311	332	320	432

		2020 Vote					Party ID			
	Total	Joe Biden	Donald Trump	Another Candidate	Didn't Vote	Dem	GOP	Independent		
Strongly Favorable	-	-	-	-	-	-	-	-		
Somewhat Favorable	-	-	-	-	-	-	-	-		
Somewhat Unfavorable	-	-	-	-	-	-	-	-		
Strongly Unfavorable	-	-	-	-	-	-	-	-		
Don't know	-	-	-	-	-	-	-	-		
Unweighted Frequency	780	369	302	33	76	277	276	227		
Weighted Frequency	780	382	345	12	33	273	297	202		

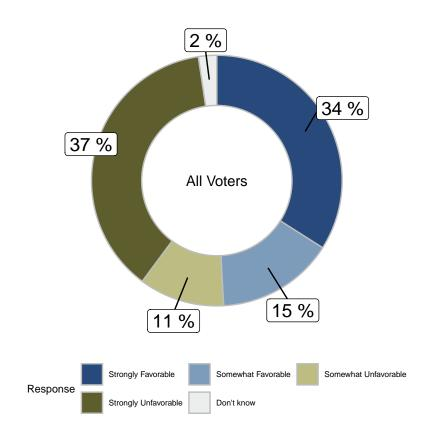


			Whi	te Non-0	College/Colle	ge
	Total	Black	Hispanic	Other	White Coll	White Non-Coll
Strongly Favorable	-	-	-	-	-	-
Somewhat Favorable	-	-	-	-	-	-
Somewhat Unfavorable	-	-	-	-	-	-
Strongly Unfavorable	-	-	-	-	-	-
Don't know	-	-	-	-	-	-
Unweighted Frequency	780	73	72	75	274	286
Weighted Frequency	780	79	71	61	236	326

	2024 Vote						2024 Vote					
	Total	Joe Biden	Donald Trump	Another Candidate	Undecided	Joe Biden	Donald Trump	RFK	Another Candidate	Undecided		
Strongly Favorable	-	-	-	-	-	-	-	-	-	-		
Somewhat Favorable	-	-	-	-	-	-	-	-	-	-		
Somewhat Unfavorable	-	-	-	-	-	-	-	-	-	-		
Strongly Unfavorable	-	-	-	-	-	-	-	-	-	-		
Don't know	-	-	-	-	-	-	-	-	-	-		
Unweighted Frequency	780	322	345	60	53	291	306	88	48	47		
Weighted Frequency	780	307	371	45	48	274	332	87	37	42		



Do you have a favorable or unfavorable view of former President Donald Trump? (all voters)





		Ge	ender	Ag	e
	Total	Male	Female	18-49	50+
Strongly Favorable	-	-	-	-	-
Somewhat Favorable	-	-	-	-	-
Somewhat Unfavorable	-	-	-	-	-
Strongly Unfavorable	-	-	-	-	-
Don't know	-	-	-	-	-
Unweighted Frequency Weighted Frequency	780 780	352 377	419 392	263 320	517 452
vveignted i requency	700	311	332	320	432

			20		Party ID			
	Total	Joe Biden	Donald Trump	Another Candidate	Didn't Vote	Dem	GOP	Independent
Strongly Favorable	-	-	-	-	-	-	-	-
Somewhat Favorable	-	-	-	-	-	-	-	-
Somewhat Unfavorable	-	-	-	-	-	-	-	-
Strongly Unfavorable	-	-	-	-	-	-	-	-
Don't know	-	-	-	-	-	-	-	-
Unweighted Frequency	780	369	302	33	76	277	276	227
Weighted Frequency	780	382	345	12	33	273	297	202

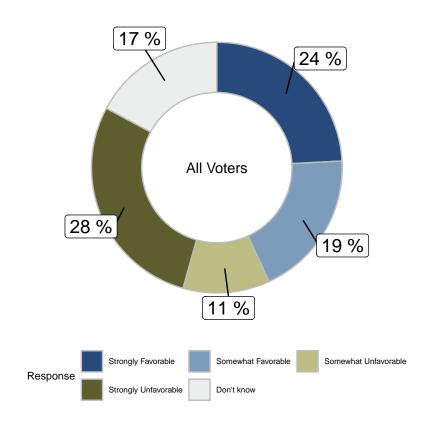


			Whi	te Non-0	College/Colle	ge
	Total	Black	Hispanic	Other	White Coll	White Non-Coll
Strongly Favorable	-	-	-	-	-	-
Somewhat Favorable	-	-	-	-	-	-
Somewhat Unfavorable	-	-	-	-	-	-
Strongly Unfavorable	-	-	-	-	-	-
Don't know	-	-	-	-	-	-
Unweighted Frequency	780	73	72	75	274	286
Weighted Frequency	780	79	71	61	236	326

		2024 Vote					2024 Vote					
	Total	Joe Biden	Donald Trump	Another Candidate	Undecided	Joe Biden	Donald Trump	RFK	Another Candidate	Undecided		
Strongly Favorable	-	-	-	-	-	-	-	-	=	-		
Somewhat Favorable	-	-	-	-	-	-	-	-	-	-		
Somewhat Unfavorable	-	-	-	-	-	-	-	-	-	-		
Strongly Unfavorable	-	-	-	-	-	-	-	-	-	-		
Don't know	-	-	-	-	-	-	-	-	-	-		
Unweighted Frequency	780	322	345	60	53	291	306	88	48	47		
Weighted Frequency	780	307	371	45	48	274	332	87	37	42		



Do you have a favorable or unfavorable view of Donald Trump's VP nominee, JD Vance? (all voters)





		Ge	ender	Ag	е
	Total	Male	Female	18-49	50+
Strongly Favorable	-	-	-	-	-
Somewhat Favorable	-	-	-	-	-
Somewhat Unfavorable	-	-	-	-	-
Strongly Unfavorable	-	-	-	-	-
Don't know	-	-	-	-	-
Unweighted Frequency	780	352	419	263	517
Weighted Frequency	780	377	392	320	452

			20		Party ID			
	Total	Joe Biden	Donald Trump	Another Candidate	Didn't Vote	Dem	GOP	Independent
Strongly Favorable	-	-	-	-	-	-	-	-
Somewhat Favorable	-	-	-	-	-	-	-	-
Somewhat Unfavorable	-	-	-	-	-	-	-	-
Strongly Unfavorable	-	-	-	-	-	-	-	-
Don't know	-	-	-	-	-	-	-	-
Unweighted Frequency	780	369	302	33	76	277	276	227
Weighted Frequency	780	382	345	12	33	273	297	202

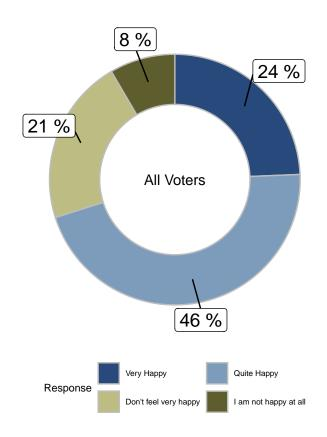


			Whi	te Non-0	College/Colle	ge
	Total	Black	Hispanic	Other	White Coll	White Non-Coll
Strongly Favorable	-	-	-	-	-	-
Somewhat Favorable	-	-	-	-	-	-
Somewhat Unfavorable	-	-	-	-	-	-
Strongly Unfavorable	-	-	-	-	-	-
Don't know	-	-	-	-	-	-
Unweighted Frequency	780	73	72	75	274	286
Weighted Frequency	780	79	71	61	236	326

		2024 Vote					2024 Vote				
	Total	Joe Biden	Donald Trump	Another Candidate	Undecided	Joe Biden	Donald Trump	RFK	Another Candidate	Undecided	
Strongly Favorable	-	-	-	-	-	-	-	-	-	-	
Somewhat Favorable	-	-	-	-	-	-	-	-	-	-	
Somewhat Unfavorable	-	-	-	-	-	-	-	-	-	-	
Strongly Unfavorable	-	-	-	-	-	-	-	-	-	-	
Don't know	-	-	-	-	-	-	-	-	-	-	
Unweighted Frequency	780	322	345	60	53	291	306	88	48	47	
Weighted Frequency	780	307	371	45	48	274	332	87	37	42	



In general, how do you feel about your life at present? (all voters)





		Ge	ender	Ag	е
	Total	Male	Female	18-49	50+
Very Happy	-	-	-	-	-
Quite Happy	-	-	-	-	-
Don't feel very happy	-	-	-	-	-
I am not happy at all	-	-	-	-	-
Unweighted Frequency	780	352	419	263	517
Weighted Frequency	780	377	392	320	452

			20		Party ID			
	Total	Joe Biden	Donald Trump	Another Candidate	Didn't Vote	Dem	GOP	Independent
Very Happy	-	-	-	-	-	-	-	-
Quite Happy	-	-	-	-	-	-	-	-
Don't feel very happy	-	-	-	-	-	-	-	-
I am not happy at all	-	-	-	-	-	-	-	-
Unweighted Frequency	780	369	302	33	76	277	276	227
Weighted Frequency	780	382	345	12	33	273	297	202



			Whi	te Non-0	College/Colle	ge
	Total	Black	Hispanic	Other	White Coll	White Non-Coll
Very Happy	-	-	-	-	-	-
Quite Happy	-	-	-	-	-	-
Don't feel very happy	-	-	-	-	-	-
I am not happy at all	-	-	-	-	-	-
Unweighted Frequency	780	73	72	75	274	286
Weighted Frequency	780	79	71	61	236	326

		2024 Vote					2024 Vote				
	Total	Joe Biden	Donald Trump	Another Candidate	Undecided	Joe Biden	Donald Trump	RFK	Another Candidate	Undecided	
Very Happy	-	-	-	-	-	-	-	-	-	-	
Quite Happy	-	-	-	-	-	-	-	-	-	-	
Don't feel very happy	-	-	-	-	-	-	-	-	-	-	
I am not happy at all	-	-	-	-	-	-	-	-	-	-	
Unweighted Frequency	780	322	345	60	53	291	306	88	48	47	
Weighted Frequency	780	307	371	45	48	274	332	87	37	42	