

Mainstreet Research Survey - Michigan





About Mainstreet

Founded in 2010, Mainstreet Research is recognized as one of Canada's top public opinion and market research firms. Since our founding, we have been providing actionable and data-driven insights to our clients to help them make their most important evidence-based strategic decisions.

Mainstreet has an impressive track record in accurately forecasting election results in Canada and the United States and has become a trusted source for comprehensive market research, analysis and advice. Our insights are found in major media outlets across the country.

Our diverse team has decades of experience in conducting both quantitative and qualitative research, ranging from broad national surveys, to focus groups, to membership surveys, and all points in between.

Mainstreet Research is a proud corporate member of CRIC and exceeds all Canadian and international standards for market research and public opinion research.

Methodology

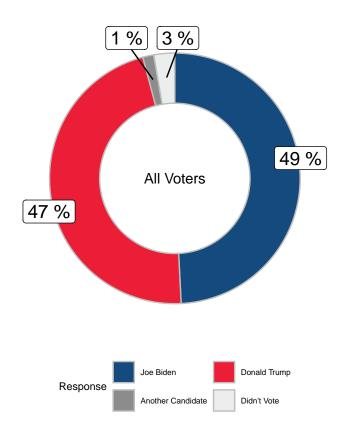
The analysis in this report is based on results of a survey conducted from Thursday, May 30th to Friday, May 31st, 2024, among a sample of 722 adults, 18 years of age or older, living in Michigan. The survey was conducted IVR and an online panel to complete the survey. The survey is intended to represent the voting population in Michigan.

Since the poll was partially completed online, a margin of error cannot be assigned to the poll, but a poll of this size would have a margin of error of +/- 3.6% at the 95% confidence level. Margins of error are higher in each subsample.

This poll was commissioned by and is the exclusive property of Mainstreet Research and FAU. Any reproduction, in whole or in part of this report or the data contained herein is expressly prohibited without written authorization by Mainstreet Research and FAU.



In the most recent Presidential election (November 2020) which party did you vote for in the Presidential election? (all voters)





		Ge	ender	Ag	е
	Total	Male	Female	18-49	50+
Joe Biden	-	-	-	-	-
Donald Trump	-	-	-	-	-
Another Candidate	-	-	-	-	-
Didn't Vote	-	-	-	-	-
Unweighted Frequency	723	293	419	178	544
Weighted Frequency	723	353	367	296	427

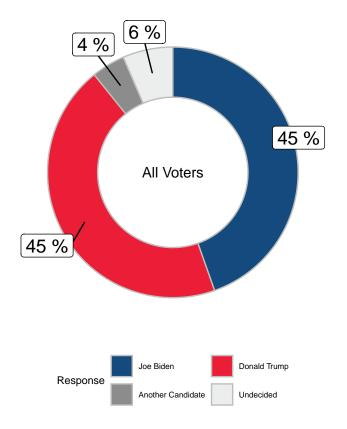
			20		Party ID			
	Total	Joe Biden	Donald Trump Another Candidate Didn't Vote		Dem	GOP	Independent	
Joe Biden	-	-	-	-	-	-	-	-
Donald Trump	-	-	-	-	-	-	-	-
Another Candidate	-	-	-	-	-	-	-	-
Didn't Vote	-	-	-	-	-	-	-	-
Unweighted Frequency	723	347	280	37	58	266	257	199
Weighted Frequency	723	356	338	10	19	266	269	188



			Whi	ite Non-(College/Colle	ge
	Total	Black	Hispanic	Other	White Coll	White Non-Coll
Joe Biden	-	-	-	-	-	-
Donald Trump	-	-	-	-	-	-
Another Candidate	-	-	-	-	-	-
Didn't Vote	-	-	-	-	-	-
Unweighted Frequency	723	49	44	51	261	317
Weighted Frequency	723	71	26	33	239	354



If the election for President were held today, and the candidates were Joe Biden and Donald Trump, which candidate would you support? (all voters)





		Ge	ender	Ag	е
	Total	Male	Female	18-49	50+
Joe Biden	-	-	-	-	-
Donald Trump	-	-	-	-	-
Another Candidate	-	-	-	-	-
Undecided	-	-	-	-	-
Unweighted Frequency	723	293	419	178	544
Weighted Frequency	723	353	367	296	427

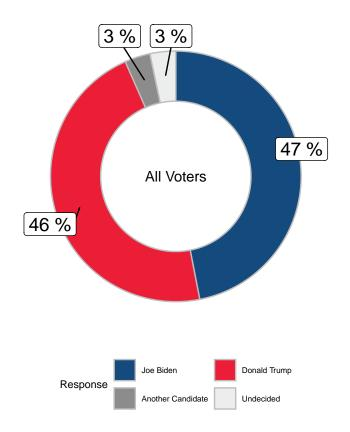
			20		Party ID			
	Total	Joe Biden	Donald Trump Another Candidate Didn't Vote		Dem	GOP	Independent	
Joe Biden	-	-	-	-	-	-	-	-
Donald Trump	-	-	-	-	-	-	-	-
Another Candidate	-	-	-	-	-	-	-	-
Undecided	-	-	-	-	-	-	-	-
Unweighted Frequency	723	347	280	37	58	266	257	199
Weighted Frequency	723	356	338	10	19	266	269	188



			Whi	te Non-(College/Colle	ge
	Total	Black	Hispanic	Other	White Coll	White Non-Coll
Joe Biden	-	-	-	-	-	-
Donald Trump	-	-	-	-	-	-
Another Candidate	-	-	-	-	-	-
Undecided	-	-	-	-	-	-
Unweighted Frequency	723	49	44	51	261	317
Weighted Frequency	723	71	26	33	239	354



If the election for President were held today, and the candidates were Joe Biden and Donald Trump, which candidate would you support? (likely voters)





		Ge	ender	Ag	е
	Total	Male	Female	18-49	50+
Joe Biden	-	-	-	-	-
Donald Trump	-	-	-	-	-
Another Candidate	-	-	-	-	-
Undecided	-	-	-	-	-
Unweighted Frequency	636	255	374	123	515
Weighted Frequency	636	302	332	225	412

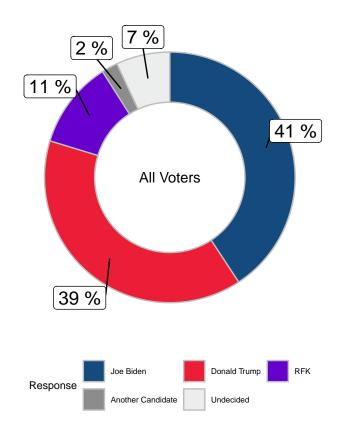
			20			ty ID		
	Total	Joe Biden	Donald Trump	Another Candidate	Didn't Vote	Dem	GOP	Independent
Joe Biden	-	-	-	-	-	-	-	-
Donald Trump	-	-	-	-	-	-	-	-
Another Candidate	-	-	-	-	-	-	-	-
Undecided	-	-	-	-	-	-	-	-
Unweighted Frequency	636	329	258	22	29	242	225	171
Weighted Frequency	636	326	296	6	10	236	241	160



			Whi	te Non-(College/Colle	ge
	Total	Black	Hispanic	Other	White Coll	White Non-Coll
Joe Biden	-	-	-	-	-	-
Donald Trump	-	-	-	-	-	-
Another Candidate	-	-	-	-	-	-
Undecided	-	-	-	-	-	-
Unweighted Frequency	636	38	37	37	252	274
Weighted Frequency	636	58	23	25	230	300



If the election for President were held today, and the candidates were Joe Biden, Donald Trump and RFK Jr, which candidate would you support? (all voters)





		Ge	ender	Ag	е
	Total	Male	Female	18-49	50+
Joe Biden	-	-	-	-	-
Donald Trump	-	-	-	-	-
RFK	-	-	-	-	-
Another Candidate	-	-	-	-	-
Undecided	-	-	-	-	-
Unweighted Frequency	723	293	419	178	544
Weighted Frequency	723	353	367	296	427

			20	020 Vote		Party ID		
	Total	Joe Biden	Donald Trump	Another Candidate	Didn't Vote	Dem	GOP	Independent
Joe Biden	-	-	-	-	-	-	-	-
Donald Trump	-	-	-	-	-	-	-	-
RFK	-	-	-	-	-	-	-	-
Another Candidate	-	-	-	-	-	-	-	-
Undecided	-	-	-	-	-	-	-	-
Unweighted Frequency	723	347	280	37	58	266	257	199
Weighted Frequency	723	356	338	10	19	266	269	188

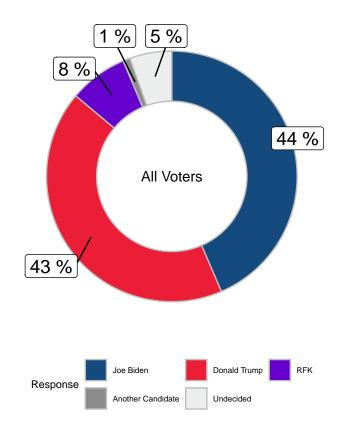


			Whi	te Non-(College/Colle	ge
	Total	Black	Hispanic	Other	White Coll	White Non-Coll
Joe Biden	-	-	-	-	-	-
Donald Trump	-	-	-	-	-	-
RFK	-	-	-	-	-	-
Another Candidate	-	-	-	-	-	-
Undecided	-	-	-	-	-	-
Unweighted Frequency	723	49	44	51	261	317
Weighted Frequency	723	71	26	33	239	354

			20	24 Vote	
	Total	Joe Biden	Donald Trump	Another Candidate	Undecided
Joe Biden	-	-	-	-	-
Donald Trump	-	-	-	-	-
RFK	-	-	-	-	-
Another Candidate	-	-	-	-	-
Undecided	-	-	-	-	-
Unweighted Frequency	723	344	290	40	48
Weighted Frequency	723	323	323	31	47



If the election for President were held today, and the candidates were Joe Biden, Donald Trump and RFK Jr, which candidate would you support? (likely voters)





		Ge	ender	Ag	е
	Total	Male	Female	18-49	50+
Joe Biden	-	-	-	-	-
Donald Trump	-	-	-	-	-
RFK	-	-	-	-	-
Another Candidate	-	-	-	-	-
Undecided	-	-	-	-	-
Unweighted Frequency Weighted Frequency	636 636	255 302	374 332	123 225	515 412

			20		Party ID			
	Total	Joe Biden	Donald Trump	Another Candidate	Didn't Vote	Dem	GOP	Independent
Joe Biden	-	-	-	-	-	-	-	-
Donald Trump	-	-	-	-	-	-	-	-
RFK	-	-	-	-	-	-	-	-
Another Candidate	-	-	-	-	-	-	-	-
Undecided	-	-	-	-	-	-	-	-
Unweighted Frequency	636	329	258	22	29	242	225	171
Weighted Frequency	636	326	296	6	10	236	241	160

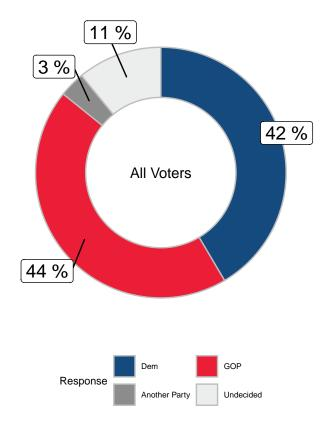


		White Non-College/College								
	Total	Black	Hispanic	Other	White Coll	White Non-Coll				
Joe Biden	-	-	-	-	-	-				
Donald Trump	-	-	-	-	-	-				
RFK	-	-	-	-	-	-				
Another Candidate	-	-	-	-	-	-				
Undecided	-	-	-	-	-	-				
Unweighted Frequency	636	38	37	37	252	274				
Weighted Frequency	636	58	23	25	230	300				

			20	24 Vote	
	Total	Joe Biden	Donald Trump	Another Candidate	Undecided
Joe Biden	-	-	-	-	-
Donald Trump	-	-	-	-	-
RFK	-	-	-	-	-
Another Candidate	-	-	-	-	-
Undecided	-	-	-	-	-
Unweighted Frequency	636	320	265	26	27
Weighted Frequency	636	299	296	21	21



If the election for congress were held today, which party's candidate would you vote for in your district? (all voters)





		Ge	ender	Ag	е
	Total	Male	Female	18-49	50+
Dem	-	-	-	-	-
GOP	-	-	-	-	-
Another Party	-	-	-	-	-
Undecided	-	-	-	-	-
Unweighted Frequency	723	293	419	178	544
Weighted Frequency	723	353	367	296	427

			20		Party ID			
	Total	Joe Biden	Donald Trump Another Candidate Didn't Vote		Dem	GOP	Independent	
Dem	-	-	-	-	-	-	-	-
GOP	-	-	-	-	-	-	-	-
Another Party	-	-	-	-	-	-	-	-
Undecided	-	-	-	-	-	-	-	-
Unweighted Frequency	723	347	280	37	58	266	257	199
Weighted Frequency	723	356	338	10	19	266	269	188

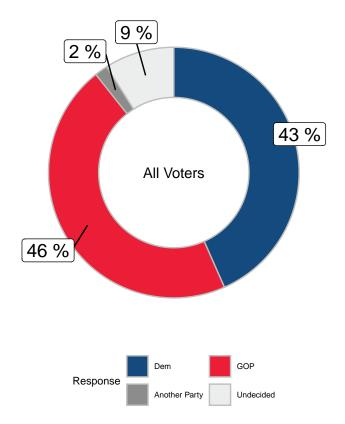


			Whi	te Non-(College/Colle	ge
	Total	Black	Hispanic	Other	White Coll	White Non-Coll
Dem	-	-	-	-	-	-
GOP	-	-	-	-	-	-
Another Party	-	-	-	-	-	-
Undecided	-	-	-	-	-	-
Unweighted Frequency	723	49	44	51	261	317
Weighted Frequency	723	71	26	33	239	354

			20	024 Vote			2024 Vote				
	Total	Joe Biden	Donald Trump	Another Candidate	Undecided	Joe Biden	Donald Trump	RFK	Another Candidate	Undecided	
Dem	-	-	-	-	-	-	-	-	-	-	
GOP	-	-	-	-	-	-	-	-	-	-	
Another Party	-	-	-	-	-	-	-	-	-	-	
Undecided	-	-	-	-	-	-	-	-	-	-	
Unweighted Frequency	723	344	290	40	48	325	257	67	19	54	
Weighted Frequency	723	323	323	31	47	295	282	82	15	50	



If the election for congress were held today, which party's candidate would you vote for in your district? (likely voters)





		Ge	ender	Ag	е
	Total	Male	Female	18-49	50+
Dem	-	-	-	-	-
GOP	-	-	-	-	-
Another Party	-	-	-	-	-
Undecided	-	-	-	-	-
Unweighted Frequency	636	255	374	123	515
Weighted Frequency	636	302	332	225	412

			20	020 Vote		Party ID			
	Total	Joe Biden	Donald Trump Another Candidate Didn't Vote		Dem	GOP	Independent		
Dem	-	-	-	-	-	-	-	-	
GOP	-	-	-	-	-	-	-	-	
Another Party	-	-	-	-	-	-	-	-	
Undecided	-	-	-	-	-	-	-	-	
Unweighted Frequency	636	329	258	22	29	242	225	171	
Weighted Frequency	636	326	296	6	10	236	241	160	

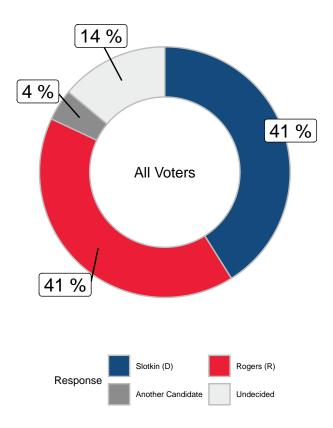


			Whi	te Non-(College/Colle	ge
	Total	Black	Hispanic	Other	White Coll	White Non-Coll
Dem	-	-	-	-	-	-
GOP	-	-	-	-	-	-
Another Party	-	-	-	-	-	-
Undecided	-	-	-	-	-	-
Unweighted Frequency	636	38	37	37	252	274
Weighted Frequency	636	58	23	25	230	300

			20	24 Vote			2024	Vote		
	Total	Joe Biden	Donald Trump	Another Candidate	Undecided	Joe Biden	Donald Trump	RFK	Another Candidate	Undecided
Dem	-	-	-	-	-	-	-	-	-	-
GOP	-	-	-	-	-	-	-	-	-	-
Another Party	-	-	-	-	-	-	-	-	-	-
Undecided	-	-	-	-	-	-	-	-	-	-
Unweighted Frequency	636	320	265	26	27	307	240	41	11	39
Weighted Frequency	636	299	296	21	21	277	271	48	6	35



If the election for Senate were held today, and the candidates were Elisa Slotkin representing the Democratic Party and Mike Rogers representing the Republican Party? (all voters)





		Ge	ender	Ag	е
	Total	Male	Female	18-49	50+
Slotkin (D)	-	-	-	-	-
Rogers (R)	-	-	-	-	-
Another Candidate	-	-	-	-	-
Undecided	-	-	-	-	-
Unweighted Frequency	723	293	419	178	544
Weighted Frequency	723	353	367	296	427

				Party ID				
	Total	Joe Biden	Donald Trump	Another Candidate	Didn't Vote	Dem	GOP	Independent
Slotkin (D)	-	-	-	-	-	-	-	-
Rogers (R)	-	-	-	-	-	-	-	-
Another Candidate	-	-	-	-	-	-	-	-
Undecided	-	-	-	-	-	-	-	-
Unweighted Frequency	723	347	280	37	58	266	257	199
Weighted Frequency	723	356	338	10	19	266	269	188

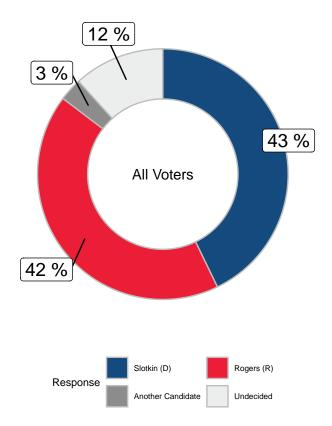


			Whi	te Non-(College/Colle	ge
	Total	Black	Hispanic	Other	White Coll	White Non-Coll
Slotkin (D)	-	-	-	-	-	-
Rogers (R)	-	-	-	-	-	-
Another Candidate	-	-	-	-	-	-
Undecided	-	-	-	-	-	-
Unweighted Frequency	723	49	44	51	261	317
Weighted Frequency	723	71	26	33	239	354

			20	24 Vote		2024 Vote				
	Total	Joe Biden	Donald Trump	Another Candidate	Undecided	Joe Biden	Donald Trump	RFK	Another Candidate	Undecided
Slotkin (D)	-	-	-	-	-	-	-	-	-	-
Rogers (R)	-	-	-	-	-	-	-	-	-	-
Another Candidate	-	-	-	-	-	-	-	-	-	-
Undecided	-	-	-	-	-	-	-	-	-	-
Unweighted Frequency	723	344	290	40	48	325	257	67	19	54
Weighted Frequency	723	323	323	31	47	295	282	82	15	50



If the election for Senate were held today, and the candidates were Elisa Slotkin representing the Democratic Party and Mike Rogers representing the Republican Party? (likely voters)





		Ge	ender	Ag	е
	Total	Male	Female	18-49	50+
Slotkin (D)	-	-	-	-	-
Rogers (R)	-	-	-	-	-
Another Candidate	-	-	-	-	-
Undecided	-	-	-	-	-
Unweighted Frequency	636	255	374	123	515
Weighted Frequency	636	302	332	225	412

				Party ID				
	Total	Joe Biden	Donald Trump	Another Candidate	Didn't Vote	Dem	GOP	Independent
Slotkin (D)	-	-	-	-	-	-	-	-
Rogers (R)	-	-	-	-	-	-	-	-
Another Candidate	-	-	-	-	-	-	-	-
Undecided	-	-	-	-	-	-	-	-
Unweighted Frequency	636	329	258	22	29	242	225	171
Weighted Frequency	636	326	296	6	10	236	241	160

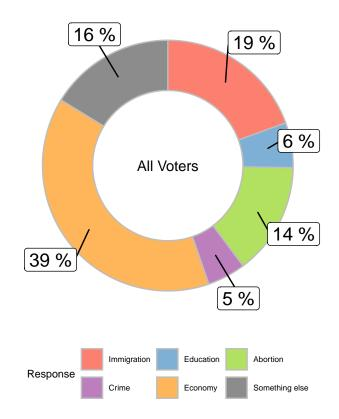


			Whi	te Non-(College/Colle	ge
	Total	Black	Hispanic	Other	White Coll	White Non-Coll
Slotkin (D)	-	-	-	-	-	-
Rogers (R)	-	-	-	-	-	-
Another Candidate	-	-	-	-	-	-
Undecided	-	-	-	-	-	-
Unweighted Frequency	636	38	37	37	252	274
Weighted Frequency	636	58	23	25	230	300

	2024 Vote							2024	Vote	
	Total	Joe Biden	Donald Trump	Another Candidate	Undecided	Joe Biden	Donald Trump	RFK	Another Candidate	Undecided
Slotkin (D)	-	-	-	-	-	-	-	-	-	-
Rogers (R)	-	-	-	-	-	-	-	-	-	-
Another Candidate	-	-	-	-	-	-	-	-	-	-
Undecided	-	-	-	-	-	-	-	-	-	-
Unweighted Frequency	636	320	265	26	27	307	240	41	11	39
Weighted Frequency	636	299	296	21	21	277	271	48	6	35



What is the most important issue for you in the upcoming election? (all voters)





		Ge	ender	Ag	е
	Total	Male	Female	18-49	50+
Immigration	-	-	-	-	-
Education	-	-	-	-	-
Abortion	-	-	-	-	-
Crime	-	-	-	-	-
Economy	-	-	-	-	-
Something else	-	-	-	-	-
Unweighted Frequency	723	293	419	178	544
Weighted Frequency	723	353	367	296	427

			Party ID					
	Total	Joe Biden	Donald Trump	Another Candidate	Didn't Vote	Dem	GOP	Independent
Immigration	-	-	-	-	-	-	-	-
Education	-	-	-	-	-	-	-	-
Abortion	-	-	-	-	-	-	-	-
Crime	-	-	-	-	-	-	-	-
Economy	-	-	-	-	-	-	-	-
Something else	-	-	-	-	-	-	-	-
Unweighted Frequency	723	347	280	37	58	266	257	199
Weighted Frequency	723	356	338	10	19	266	269	188

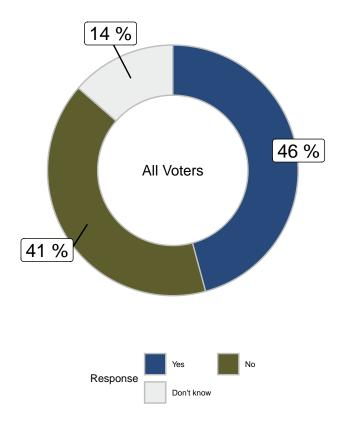


			Whi	te Non-(College/Colle	ge
	Total	Black	Hispanic	Other	White Coll	White Non-Coll
Immigration	-	-	-	-	-	-
Education	-	-	-	-	-	-
Abortion	-	-	-	-	-	-
Crime	-	-	-	-	-	-
Economy	-	-	-	-	-	-
Something else	-	-	-	-	-	-
Unweighted Frequency	723	49	44	51	261	317
Weighted Frequency	723	71	26	33	239	354

	2024 Vote						2024 Vote					
	Total	Joe Biden	Donald Trump	Another Candidate	Undecided	Joe Biden	Donald Trump	RFK	Another Candidate	Undecided		
Immigration	-	-	-	-	-	-	-	-	-	-		
Education	-	-	-	-	-	-	-	-	-	-		
Abortion	-	-	-	-	-	-	-	-	-	-		
Crime	-	-	-	-	-	-	-	-	-	-		
Economy	-	-	-	-	-	-	-	-	-	-		
Something else	-	-	-	-	-	-	-	-	-	-		
Unweighted Frequency	723	344	290	40	48	325	257	67	19	54		
Weighted Frequency	723	323	323	31	47	295	282	82	15	50		



Regardless of how the jury in New York decided, do you think Donald Trump is guilty of the crime he was accused of in New York state? (all voters)





		Ge	ender	Ag	е
	Total	Male	Female	18-49	50+
Yes	-	-	-	-	-
No	-	-	-	-	-
Don't know	-	-	-	-	-
Unweighted Frequency	723	293	419	178	544
Weighted Frequency	723	353	367	296	427

		2020 Vote					Party ID		
	Total	Joe Biden	Donald Trump	Another Candidate	Didn't Vote	Dem	GOP	Independent	
Yes	-	-	-	-	-	-	-	-	
No	-	-	-	-	-	-	-	-	
Don't know	-	-	-	-	-	-	-	-	
Unweighted Frequency	723	347	280	37	58	266	257	199	
Weighted Frequency	723	356	338	10	19	266	269	188	

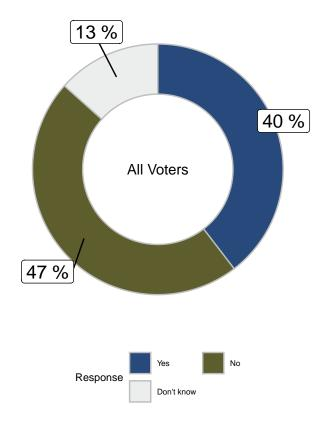


		White Non-College/College								
	Total	Black	Hispanic	Other	White Coll	White Non-Coll				
Yes	-	-	-	-	-	-				
No	-	-	-	-	-	-				
Don't know	-	-	-	-	-	-				
Unweighted Frequency	723	49	44	51	261	317				
Weighted Frequency	723	71	26	33	239	354				

			20	24 Vote		2024 Vote					
	Total	Joe Biden	Donald Trump	Another Candidate	Undecided	Joe Biden	Donald Trump	RFK	Another Candidate	Undecided	
Yes	-	-	-	-	-	-	-	-	-	-	
No	-	-	-	-	-	-	-	-	-	-	
Don't know	-	-	-	-	-	-	-	-	-	-	
Unweighted Frequency	723	344	290	40	48	325	257	67	19	54	
Weighted Frequency	723	323	323	31	47	295	282	82	15	50	



Do you think Donald Trump deserves to serve time in prison for the crime he was found guilty of in New York? (all voters)





		Ge	ender	Ag	е
	Total	Male	Female	18-49	50+
Yes	-	-	-	-	-
No	-	-	-	-	-
Don't know	-	-	-	-	-
Unweighted Frequency	723	293	419	178	544
Weighted Frequency	723	353	367	296	427

		2020 Vote					Party ID		
	Total	Joe Biden	Donald Trump	Another Candidate	Didn't Vote	Dem	GOP	Independent	
Yes	-	-	-	-	-	-	-	-	
No	-	-	-	-	-	-	-	-	
Don't know	-	-	-	-	-	-	-	-	
Unweighted Frequency	723	347	280	37	58	266	257	199	
Weighted Frequency	723	356	338	10	19	266	269	188	



		White Non-College/College								
	Total	Black	Hispanic	Other	White Coll	White Non-Coll				
Yes	-	-	-	-	-	-				
No	-	-	-	-	-	-				
Don't know	-	-	-	-	-	-				
Unweighted Frequency	723	49	44	51	261	317				
Weighted Frequency	723	71	26	33	239	354				

			20	24 Vote		2024 Vote					
	Total	Joe Biden	Donald Trump	Another Candidate	Undecided	Joe Biden	Donald Trump	RFK	Another Candidate	Undecided	
Yes	-	-	-	-	-	-	-	-	-	-	
No	-	-	-	-	-	-	-	-	-	-	
Don't know	-	-	-	-	-	-	-	-	-	-	
Unweighted Frequency	723	344	290	40	48	325	257	67	19	54	
Weighted Frequency	723	323	323	31	47	295	282	82	15	50	