

Mainstreet Research Survey - Midwest





About Mainstreet

Founded in 2010, Mainstreet Research is recognized as one of Canada's top public opinion and market research firms. Since our founding, we have been providing actionable and data-driven insights to our clients to help them make their most important evidence-based strategic decisions.

Mainstreet has an impressive track record in accurately forecasting election results in Canada and the United States and has become a trusted source for comprehensive market research, analysis and advice. Our insights are found in major media outlets across the country.

Our diverse team has decades of experience in conducting both quantitative and qualitative research, ranging from broad national surveys, to focus groups, to membership surveys, and all points in between.

Mainstreet Research is a proud corporate member of CRIC and exceeds all Canadian and international standards for market research and public opinion research.

Methodology

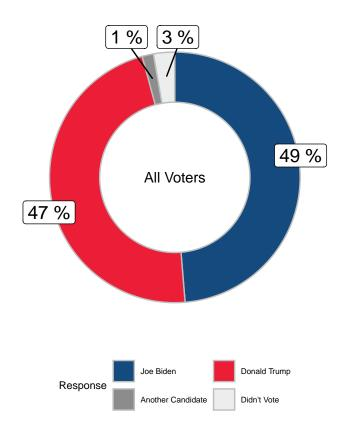
The analysis in this report is based on results of a survey conducted from Thursday, May 30th to Friday, May 31st, 2024, among a sample of 2068 adults, 18 years of age or older, living in Midwest. The survey was conducted IVR and an online panel to complete the survey. The survey is intended to represent the voting population in Midwest.

Since the poll was partially completed online, a margin of error cannot be assigned to the poll, but a poll of this size would have a margin of error of +/-2.2% at the 95% confidence level. Margins of error are higher in each subsample.

This poll was commissioned by and is the exclusive property of Mainstreet Research and FAU. Any reproduction, in whole or in part of this report or the data contained herein is expressly prohibited without written authorization by Mainstreet Research and FAU.



In the most recent Presidential election (November 2020) which party did you vote for in the Presidential election? (all voters)





		Ge	ender	Ag	je
	Total	Male	Female	18-49	50+
Joe Biden	-	-	-	-	-
Donald Trump	-	-	-	-	-
Another Candidate	-	-	-	-	-
Didn't Vote	-	-	-	-	-
Unweighted Frequency	2072	858	1170	506	1562
Weighted Frequency	2072	1010	1051	849	1223

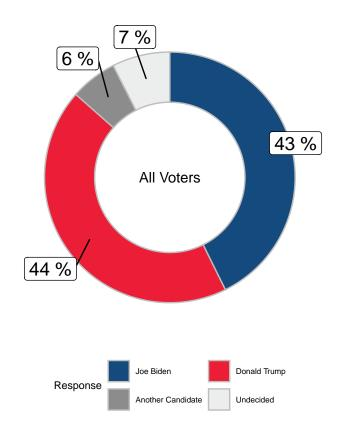
			20		Party ID			
	Total	Joe Biden	Donald Trump	Another Candidate	Didn't Vote	Dem	GOP	Independent
Joe Biden	-	-	-	-	-	-	-	-
Donald Trump	-	-	-	-	-	-	-	-
Another Candidate	-	-	-	-	-	-	-	-
Didn't Vote	-	-	-	-	-	-	-	-
Unweighted Frequency	2072	954	865	114	135	803	801	464
Weighted Frequency	2072	1009	976	30	57	784	825	463



			Whi	te Non-(College/Colle	ge
	Total	Black	Hispanic	Other	White Coll	White Non-Coll
Joe Biden	-	-	-	-	-	-
Donald Trump	-	-	-	-	-	-
Another Candidate	-	-	-	-	-	-
Didn't Vote	-	-	-	-	-	-
Unweighted Frequency	2072	117	154	139	741	917
Weighted Frequency	2072	174	98	101	685	1014



If the election for President were held today, and the candidates were Joe Biden and Donald Trump, which candidate would you support? (all voters)





		Ge	ender	Ag	je
	Total	Male	Female	18-49	50+
Joe Biden	-	-	-	-	-
Donald Trump	-	-	-	-	-
Another Candidate	-	-	-	-	-
Undecided	-	-	-	-	-
Unweighted Frequency	2072	858	1170	506	1562
Weighted Frequency	2072	1010	1051	849	1223

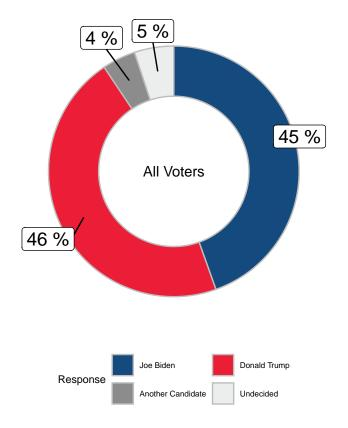
			20		Party ID			
	Total	Joe Biden	Donald Trump	Another Candidate	Didn't Vote	Dem	GOP	Independent
Joe Biden	-	-	-	-	-	-	-	-
Donald Trump	-	-	-	-	-	-	-	-
Another Candidate	-	-	-	-	-	-	-	-
Undecided	-	-	-	-	-	-	-	-
Unweighted Frequency	2072	954	865	114	135	803	801	464
Weighted Frequency	2072	1009	976	30	57	784	825	463



			Whi	te Non-(College/Colle	ge
	Total	Black	Hispanic	Other	White Coll	White Non-Coll
Joe Biden	-	-	-	-	-	-
Donald Trump	-	-	-	-	-	-
Another Candidate	-	-	-	-	-	-
Undecided	-	-	-	-	-	-
Unweighted Frequency	2072	117	154	139	741	917
Weighted Frequency	2072	174	98	101	685	1014



If the election for President were held today, and the candidates were Joe Biden and Donald Trump, which candidate would you support? (likely voters)





		Ge	ender	Ag	je
	Total	Male	Female	18-49	50+
Joe Biden	-	-	-	-	-
Donald Trump	-	-	-	-	-
Another Candidate	-	-	-	-	-
Undecided	-	-	-	-	-
Unweighted Frequency	1835	768	1038	355	1487
Weighted Frequency	1835	898	928	654	1181

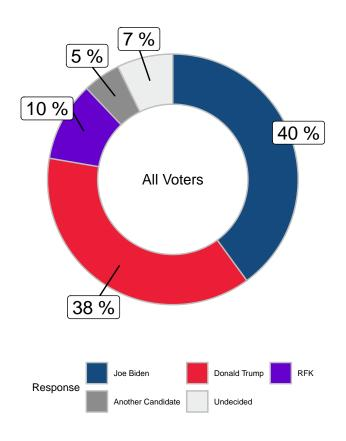
			20		Party ID			
	Total	Joe Biden	Donald Trump	Another Candidate	Didn't Vote	Dem	GOP	Independent
Joe Biden	-	-	-	-	-	-	-	-
Donald Trump	-	-	-	-	-	-	-	-
Another Candidate	-	-	-	-	-	-	-	-
Undecided	-	-	-	-	-	-	-	-
Unweighted Frequency	1835	897	801	67	77	730	714	398
Weighted Frequency	1835	916	874	16	29	707	742	385



			Whi	te Non-(College/Colle	ge
	Total	Black	Hispanic	Other	White Coll	White Non-Coll
Joe Biden	-	-	-	-	-	-
Donald Trump	-	-	-	-	-	-
Another Candidate	-	-	-	-	-	-
Undecided	-	-	-	-	-	-
Unweighted Frequency	1835	94	117	100	717	814
Weighted Frequency	1835	143	77	73	659	883



If the election for President were held today, and the candidates were Joe Biden, Donald Trump and RFK Jr, which candidate would you support? (all voters)





		Ge	ender	Ag	je
	Total	Male	Female	18-49	50+
Joe Biden	-	-	-	-	-
Donald Trump	-	-	-	-	-
RFK	-	-	-	-	-
Another Candidate	-	-	-	-	-
Undecided	-	-	-	-	-
Unweighted Frequency Weighted Frequency	2072 2072	858 1010	1170 1051	506 849	1562 1223
weighted i lequency	2012	1010	1031	043	1223

			20		Party ID			
	Total	Joe Biden	Donald Trump	Another Candidate	Didn't Vote	Dem	GOP	Independent
Joe Biden	-	-	-	-	-	-	-	-
Donald Trump	-	-	-	-	-	-	-	-
RFK	-	-	-	-	-	-	-	-
Another Candidate	-	-	-	-	-	-	-	-
Undecided	-	-	-	-	-	-	-	-
Unweighted Frequency	2072	954	865	114	135	803	801	464
Weighted Frequency	2072	1009	976	30	57	784	825	463

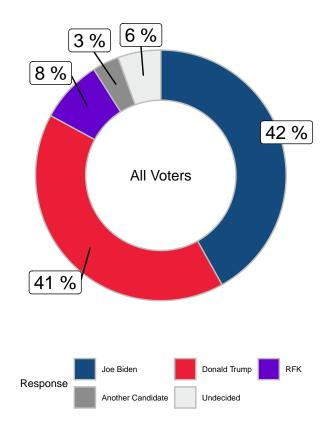


			Whi	te Non-(College/Colle	ge
	Total	Black	Hispanic	Other	White Coll	White Non-Coll
Joe Biden	-	-	-	-	-	-
Donald Trump	-	-	-	-	-	-
RFK	-	-	-	-	-	-
Another Candidate	-	-	-	-	-	-
Undecided	-	-	-	-	-	-
Unweighted Frequency	2072	117	154	139	741	917
Weighted Frequency	2072	174	98	101	685	1014

			20	24 Vote	
	Total	Joe Biden	Donald Trump	Another Candidate	Undecided
Joe Biden	-	-	-	-	-
Donald Trump	-	-	-	-	-
RFK	-	-	-	-	-
Another Candidate	-	-	-	-	-
Undecided	-	-	-	-	-
Unweighted Frequency	2072	923	858	134	153
Weighted Frequency	2072	885	908	125	155



If the election for President were held today, and the candidates were Joe Biden, Donald Trump and RFK Jr, which candidate would you support? (likely voters)





		Ge	ender	Ag	je
	Total	Male	Female	18-49	50+
Joe Biden	-	-	-	-	-
Donald Trump	-	-	-	-	-
RFK	-	-	-	-	-
Another Candidate	-	-	-	-	-
Undecided	-	-	-	-	-
Unweighted Frequency	1835	768	1038	355	1487
Weighted Frequency	1835	898	928	654	1181

			20	Party ID				
	Total	Joe Biden	Donald Trump Another Candidate Didn't Vote		Dem	GOP	Independent	
Joe Biden	-	-	-	-	-	-	-	-
Donald Trump	-	-	-	-	-	-	-	-
RFK	-	-	-	-	-	-	-	-
Another Candidate	-	-	-	-	-	-	-	-
Undecided	-	-	-	-	-	-	-	-
Unweighted Frequency	1835	897	801	67	77	730	714	398
Weighted Frequency	1835	916	874	16	29	707	742	385

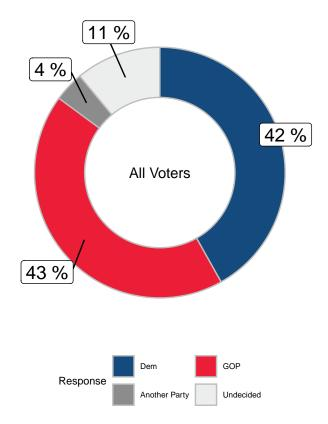


			Whi	te Non-(College/Colle	ge
	Total	Black	Hispanic	Other	White Coll	White Non-Coll
Joe Biden	-	-	-	-	-	-
Donald Trump	-	-	-	-	-	-
RFK	-	-	-	-	-	-
Another Candidate	-	-	-	-	-	-
Undecided	-	-	-	-	-	-
Unweighted Frequency	1835	94	117	100	717	814
Weighted Frequency	1835	143	77	73	659	883

			20	24 Vote	
	Total	Joe Biden	Donald Trump	Another Candidate	Undecided
Joe Biden	-	-	-	-	-
Donald Trump	-	-	-	-	-
RFK	-	-	-	-	-
Another Candidate	-	-	-	-	-
Undecided	-	-	-	-	-
Unweighted Frequency	1835	864	796	91	91
Weighted Frequency	1835	817	845	79	93



If the election for congress were held today, which party's candidate would you vote for in your district? (all voters)





		Ge	ender	Ag	je
	Total	Male	Female	18-49	50+
Dem	-	-	-	-	-
GOP	-	-	-	-	-
Another Party	-	-	-	-	-
Undecided	-	-	-	-	-
Unweighted Frequency	2072	858	1170	506	1562
Weighted Frequency	2072	1010	1051	849	1223

			20		Party ID			
	Total	Joe Biden	Donald Trump	Another Candidate	Didn't Vote	Dem	GOP	Independent
Dem	-	-	-	-	-	-	-	-
GOP	-	-	-	-	-	-	-	-
Another Party	-	-	-	-	-	-	-	-
Undecided	-	-	-	-	-	-	-	-
Unweighted Frequency	2072	954	865	114	135	803	801	464
Weighted Frequency	2072	1009	976	30	57	784	825	463

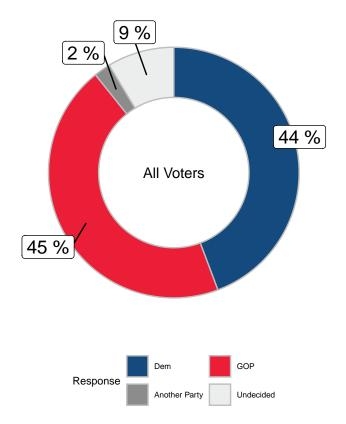


		White Non-College/College							
	Total	Black	Hispanic	Other	White Coll	White Non-Coll			
Dem	-	-	-	-	-	-			
GOP	-	-	-	-	-	-			
Another Party	-	-	-	-	-	-			
Undecided	-	-	-	-	-	-			
Unweighted Frequency	2072	117	154	139	741	917			
Weighted Frequency	2072	174	98	101	685	1014			

		2024 Vote					2024 Vote				
	Total	Joe Biden	Donald Trump	Another Candidate	Undecided	Joe Biden	Donald Trump	RFK	Another Candidate	Undecided	
Dem	-	-	-	-	-	-	-	-	-	-	
GOP	-	-	-	-	-	-	-	-	-	-	
Another Party	-	-	-	-	-	-	-	-	-	-	
Undecided	-	-	-	-	-	-	-	-	-	-	
Unweighted Frequency	2072	923	858	134	153	874	773	172	92	157	
Weighted Frequency	2072	885	908	125	155	828	782	212	100	150	



If the election for congress were held today, which party's candidate would you vote for in your district? (likely voters)





		Ge	ender	Ag	je
	Total	Male	Female	18-49	50+
Dem	-	-	-	-	-
GOP	-	-	-	-	-
Another Party	-	-	-	-	-
Undecided	-	-	-	-	-
Unweighted Frequency	1835	768	1038	355	1487
Weighted Frequency	1835	898	928	654	1181

			20		Party ID			
	Total	Joe Biden	Donald Trump Another Candidate Didn't Vote I		Dem	GOP	Independent	
Dem	-	-	-	-	-	-	-	-
GOP	-	-	-	-	-	-	-	-
Another Party	-	-	-	-	-	-	-	-
Undecided	-	-	-	-	-	-	-	-
Unweighted Frequency	1835	897	801	67	77	730	714	398
Weighted Frequency	1835	916	874	16	29	707	742	385

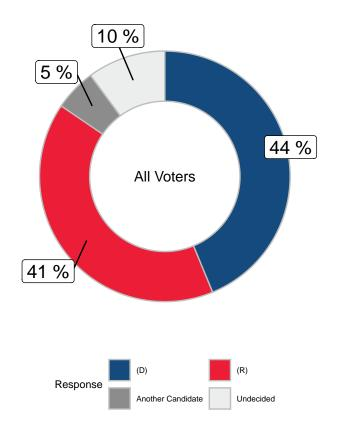


		White Non-College/College							
	Total	Black	Hispanic	Other	White Coll	White Non-Coll			
Dem	-	-	-	-	-	-			
GOP	-	-	-	-	-	-			
Another Party	-	-	-	-	-	-			
Undecided	-	-	-	-	-	-			
Unweighted Frequency	1835	94	117	100	717	814			
Weighted Frequency	1835	143	77	73	659	883			

			20	24 Vote		2024 Vote				
	Total	Joe Biden	Donald Trump	Another Candidate	Undecided	Joe Biden	Donald Trump	RFK	Another Candidate	Undecided
Dem	-	-	-	-	-	-	-	-	-	-
GOP	-	-	-	-	-	-	-	-	-	-
Another Party	-	-	-	-	-	-	-	-	-	-
Undecided	-	-	-	-	-	-	-	-	-	-
Unweighted Frequency	1835	864	796	91	91	822	728	119	64	109
Weighted Frequency	1835	817	845	79	93	769	753	149	63	102



If the election for Senate were held today, which party candidate would you vote for [each state specific candidate named]? (all voters)





		Ge	ender	Ag	je
	Total	Male	Female	18-49	50+
(D)	-	-	-	-	-
(R)	-	-	-	-	-
Another Candidate	-	-	-	-	-
Undecided	-	-	-	-	-
Unweighted Frequency	2072	858	1170	506	1562
Weighted Frequency	2072	1010	1051	849	1223

			20	Party ID				
	Total	Joe Biden	Donald Trump	Another Candidate	Didn't Vote	Dem	GOP	Independent
(D)	-	-	-	-	-	-	-	-
(R)	-	-	-	-	-	-	-	-
Another Candidate	-	-	-	-	-	-	-	-
Undecided	-	-	-	-	-	-	-	-
Unweighted Frequency	2072	954	865	114	135	803	801	464
Weighted Frequency	2072	1009	976	30	57	784	825	463

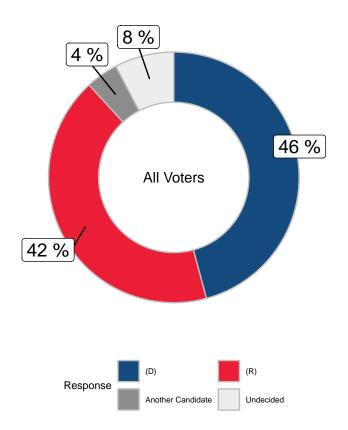


			Whi	te Non-(College/Colle	ge
	Total	Black	Hispanic	Other	White Coll	White Non-Coll
(D)	-	-	-	-	-	-
(R)	-	-	-	-	-	-
Another Candidate	-	-	-	-	-	-
Undecided	-	-	-	-	-	-
Unweighted Frequency	2072	117	154	139	741	917
Weighted Frequency	2072	174	98	101	685	1014

	2024 Vote						2024 Vote				
	Total	Joe Biden	Donald Trump	Another Candidate	Undecided	Joe Biden	Donald Trump	RFK	Another Candidate	Undecided	
(D)	-	-	-	-	-	-	-	-	-	-	
(R)	-	-	-	-	-	-	-	-	-	-	
Another Candidate	-	-	-	-	-	-	-	-	-	-	
Undecided	-	-	-	-	-	-	-	-	-	-	
Unweighted Frequency	2072	923	858	134	153	874	773	172	92	157	
Weighted Frequency	2072	885	908	125	155	828	782	212	100	150	



If the election for Senate were held today, which party candidate would you vote for [each state specific candidate named]? (likely voters)





		Ge	ender	Ag	je
	Total	Male	Female	18-49	50+
(D)	-	-	-	-	-
(R)	-	-	-	-	-
Another Candidate	-	-	-	-	-
Undecided	-	-	-	-	-
Unweighted Frequency	1835	768	1038	355	1487
Weighted Frequency	1835	898	928	654	1181

			20	Party ID				
	Total	Joe Biden	Donald Trump	Another Candidate	Didn't Vote	Dem	GOP	Independent
(D)	-	-	-	-	-	-	-	-
(R)	-	-	-	-	-	-	-	-
Another Candidate	-	-	-	-	-	-	-	-
Undecided	-	-	-	-	-	-	-	-
Unweighted Frequency	1835	897	801	67	77	730	714	398
Weighted Frequency	1835	916	874	16	29	707	742	385

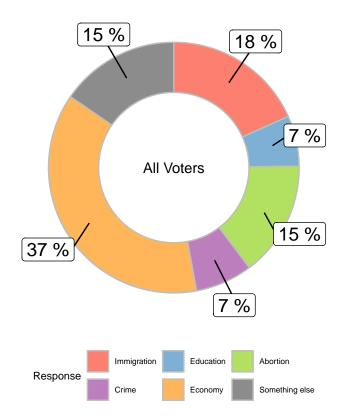


			Whi	te Non-(College/Colle	ge
	Total	Black	Hispanic	Other	White Coll	White Non-Coll
(D)	-	-	-	-	-	-
(R)	-	-	-	-	-	-
Another Candidate	-	-	-	-	-	-
Undecided	-	-	-	-	-	-
Unweighted Frequency	1835	94	117	100	717	814
Weighted Frequency	1835	143	77	73	659	883

			20	24 Vote		2024 Vote				
	Total	Joe Biden	Donald Trump	Another Candidate	Undecided	Joe Biden	Donald Trump	RFK	Another Candidate	Undecided
(D)	-	-	-	-	-	-	-	-	-	-
(R)	-	-	-	-	-	-	-	-	-	-
Another Candidate	-	-	-	-	-	-	-	-	-	-
Undecided	-	-	-	-	-	-	-	-	-	-
Unweighted Frequency	1835	864	796	91	91	822	728	119	64	109
Weighted Frequency	1835	817	845	79	93	769	753	149	63	102



What is the most important issue for you in the upcoming election? (all voters)





		Ge	ender	Ag	je
	Total	Male	Female	18-49	50+
Immigration	-	-	-	-	-
Education	-	-	-	-	-
Abortion	-	-	-	-	-
Crime	-	-	-	-	-
Economy	-	-	-	-	-
Something else	-	-	-	-	-
Unweighted Frequency	2072	858	1170	506	1562
Weighted Frequency	2072	1010	1051	849	1223

			20		Party ID			
	Total	Joe Biden	Donald Trump	Another Candidate	Didn't Vote	Dem	GOP	Independent
Immigration	-	-	-	-	-	-	-	-
Education	-	-	-	-	-	-	-	-
Abortion	-	-	-	-	-	-	-	-
Crime	-	-	-	-	-	-	-	-
Economy	-	-	-	-	-	-	-	-
Something else	-	-	-	-	-	-	-	-
Unweighted Frequency	2072	954	865	114	135	803	801	464
Weighted Frequency	2072	1009	976	30	57	784	825	463

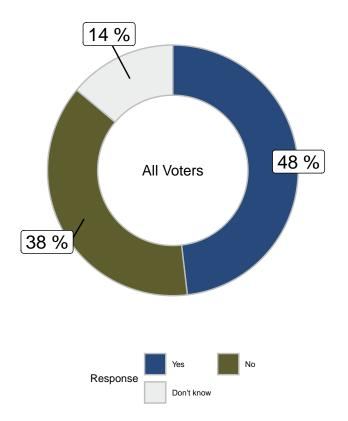


			Whi	te Non-(College/Colle	ge
	Total	Black	Hispanic	Other	White Coll	White Non-Coll
Immigration	-	-	-	-	-	-
Education	-	-	-	-	-	-
Abortion	-	-	-	-	-	-
Crime	-	-	-	-	-	-
Economy	-	-	-	-	-	-
Something else	-	-	-	-	-	-
Unweighted Frequency Weighted Frequency	2072 2072	117 174	154 98	139 101	741 685	917 1014
weighted i Tequency	2012	1/4	90	101	000	1014

		2024 Vote				2024 Vote				
	Total	Joe Biden	Donald Trump	Another Candidate	Undecided	Joe Biden	Donald Trump	RFK	Another Candidate	Undecided
Immigration	-	-	-	-	-	-	-	-	-	-
Education	-	-	-	-	-	-	-	-	-	-
Abortion	-	-	-	-	-	-	-	-	-	-
Crime	-	-	-	-	-	-	-	-	-	-
Economy	-	-	-	-	-	-	-	-	-	-
Something else	-	-	-	-	-	-	-	-	-	-
Unweighted Frequency	2072	923	858	134	153	874	773	172	92	157
Weighted Frequency	2072	885	908	125	155	828	782	212	100	150



Regardless of how the jury in New York decided, do you think Donald Trump is guilty of the crime he was accused of in New York state? (all voters)





		Ge	ender	Ag	je
	Total	Male	Female	18-49	50+
Yes	-	-	-	-	-
No	-	-	-	-	-
Don't know	-	-	-	-	-
Unweighted Frequency	2072	858	1170	506	1562
Weighted Frequency	2072	1010	1051	849	1223

		2020 Vote					Party ID			
	Total	Joe Biden	Donald Trump	Another Candidate	Didn't Vote	Dem	GOP	Independent		
Yes	-	-	-	-	-	-	-	-		
No	-	-	-	-	-	-	-	-		
Don't know	-	-	-	-	-	-	-	-		
Unweighted Frequency	2072	954	865	114	135	803	801	464		
Weighted Frequency	2072	1009	976	30	57	784	825	463		

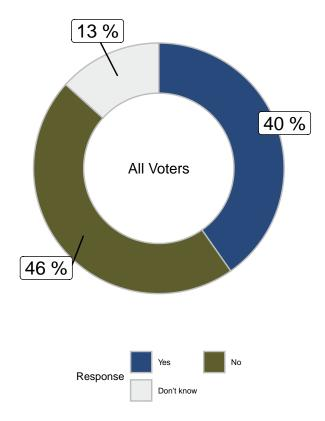


			Whi	te Non-(College/Colle	ge
	Total	Black	Hispanic	Other	White Coll	White Non-Coll
Yes	-	-	-	-	-	-
No	-	-	-	-	-	-
Don't know	-	-	-	-	-	-
Unweighted Frequency	2072	117	154	139	741	917
Weighted Frequency	2072	174	98	101	685	1014

			20	24 Vote		2024 Vote				
	Total	Joe Biden	Donald Trump	Another Candidate	Undecided	Joe Biden	Donald Trump	RFK	Another Candidate	Undecided
Yes	-	-	-	-	-	-	-	-	-	-
No	-	-	-	-	-	-	-	-	-	-
Don't know	-	-	-	-	-	-	-	-	-	-
Unweighted Frequency	2072	923	858	134	153	874	773	172	92	157
Weighted Frequency	2072	885	908	125	155	828	782	212	100	150



Do you think Donald Trump deserves to serve time in prison for the crime he was found guilty of in New York? (all voters)





		Ge	ender	Ag	je
	Total	Male	Female	18-49	50+
Yes	-	-	-	-	-
No	-	-	-	-	-
Don't know	-	-	-	-	-
Unweighted Frequency	2072	858	1170	506	1562
Weighted Frequency	2072	1010	1051	849	1223

		2020 Vote					Party ID			
	Total	Joe Biden	Donald Trump	Another Candidate	Didn't Vote	Dem	GOP	Independent		
Yes	-	-	-	-	-	-	-	-		
No	-	-	-	-	-	-	-	-		
Don't know	-	-	-	-	-	-	-	-		
Unweighted Frequency	2072	954	865	114	135	803	801	464		
Weighted Frequency	2072	1009	976	30	57	784	825	463		



			Whi	te Non-(College/Colle	ge
	Total	Black	Hispanic	Other	White Coll	White Non-Coll
Yes	-	-	-	-	-	-
No	-	-	-	-	-	-
Don't know	-	-	-	-	-	-
Unweighted Frequency	2072	117	154	139	741	917
Weighted Frequency	2072	174	98	101	685	1014

			20	24 Vote		2024 Vote				
	Total	Joe Biden	Donald Trump	Another Candidate	Undecided	Joe Biden	Donald Trump	RFK	Another Candidate	Undecided
Yes	-	-	-	-	-	-	-	-	-	-
No	-	-	-	-	-	-	-	-	-	-
Don't know	-	-	-	-	-	-	-	-	-	-
Unweighted Frequency	2072	923	858	134	153	874	773	172	92	157
Weighted Frequency	2072	885	908	125	155	828	782	212	100	150